

nmma.org

## **ECONOMIC SIGNIFICANCE** OF RECREATIONAL BOATING IN

# OKLAHOMA

#### CONGRESSIONAL DISTRICT 3

Number of Recreational Boats\*

41,062

Recreational Boating Industry Businesses

Annual Recreational Boating-Related Spending

55

**Total Jobs** 

3.120

**\$168.6** MILLION

\$396.9 MILLION

TOTAL ANNUAL

ECONOMIC IMPACT

OF RECREATIONAL BOATING:

### DECDEATIONAL BOATS IN OK-3

RECREATIONAL BOATS IN	
TOTAL BOATS*	41,062
REGISTERED BOATS	41,062
Power boats	32,745
PWCs	6,767
Sailboats	677
Other Boats	873
HOUSEHOLDS PER BOAT	7.0

\* Total boats are registered boats as reported by states to the USCG.





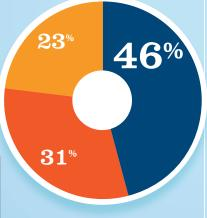




#### RECREATIONAL BOATING **CREATES JOBS IN OK-3**

OTAL BOATING JOBS	249
Boat Building	-
Motor / Engine Mfgr.	-
Accessory / Supplies Mfgr.	58
Dealers / Wholesalers	78
Boat Services	113





BOAT BUILDING † MOTOR/ENG. MFGR. †

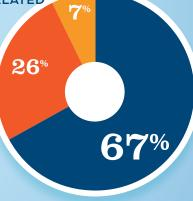
DLRS/WHOLESALERS BOAT SERVICES

ACC./SUPPLIES MFGR.

### RECREATIONAL BOATING-RELATED **BUSINESSES IN OK-3**

**TOTAL BUSINESSES** 55 **Boat Building** Motor / Engine Mfgr. Accessory / Supplies Mfgr. Dealers / Wholesalers 14 **Boat Services** 





BOAT BUILDING † MOTOR/ENG. MFGR. † DLRS/WHOLESALERS

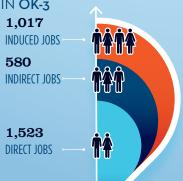
ACC./SUPPLIES MFGR.

BOAT SERVICES

#### **ESTIMATED JOBS IMPACT OF RECREATIONAL** BOATING-RELATED SPENDING IN OK-3

EST. TOTAL JOBS	3,120
EST. TOTAL LABOR INCOME	\$129.3
Est. Direct Income	\$52.3
Est. Indirect Income	\$32.5
Est. Induced Income	\$44.5





#### RECREATIONAL BOATING **INDUSTRY SALES IN OK-3**

	MILLIONS
Boat Building	\$0.0
Motor / Engine Mfgr.	\$0.0
Accessory / Supplies Mfgr.	\$15.8
TOTAL MFGR. SALES	\$15.8
Dealers / Wholesalers	\$40.2
Boat Services	\$26.3
TOTAL RETAIL & SERVICES SALES	\$66.5
POAT RUIII DING ON TO SAI FRS	

BOAT SERVICES

MOTOR/ENG. MFGR. ACC./SUPPLIES MFGR.

